Received: March 13, 2015 Revision received: March 11, 2016 Accepted: August 31, 2016

Copyright © 2017 EDAM

www.estp.com.tr

DOI 10.12738/estp.2017.3.0002 • June 2017 • 17(3) • 877–904

OnlineFirst: April 10, 2017

Research Article

Content Analysis of Curriculum-Related Studies in Turkey between 2000 and 2014

Elif Akşan¹ Karadeniz Technical University Adnan Baki² Karadeniz Technical University

Abstract

This study aims to carry out a content analysis determining the general framework of studies related to curriculum. For this purpose, 154 curriculum-related studies carried out in Turkey between 2000 and 2014 were examined in terms of year, sample, method, data collection technique, purpose, and result. The most studies related to curriculum were observed to have been performed in 2013, generally with teachers and evaluating 6th-8th grade curricula; the focus has been on qualitative research methodology and data acquisition mostly took advantage of the curriculum. The curriculum has guided students away from memorization; the content has been improved and covers changes that have occurred in the world. The major problems in how well curricula can be applied were reported as crowded classrooms and insufficient class duration, quality materials, and in-service trainings. Inconsistencies between curricula and exams have also been reported. These results become more of an issue in terms of illuminating curricular development in Turkey as a whole and in terms of demonstrating the reasons for difficulties in reaching the desired goals.

Keywords

Curriculum • Content analysis • Testing system • Educational studies • Assessment and evaluation

Citation: Akşan, E., & Baki, A. (2017). Content analysis of curriculum-related studies in Turkey between 2000 and 2014. Educational Sciences: Theory & Practice, 17, 877–904. http://dx.doi.org/10.12738/estp.2017.3.0002



¹ Correspondence to: Elif Akşan, Department of Secondary Science and Mathematics Education, Institute of Education Sciences, Karadeniz Technical University, Söğütlü, Trabzon 61335 Turkey. Email: aksanelif@gmail.com

² Department of Secondary Science and Mathematics Education, Fatih Faculty of Education, Karadeniz Technical University, Söğütlü, Trabzon 61335 Turkey. Email: adnanbaki@gmail.com

Knowledge generation and sharing has become the most critical precondition for sustainable community development as a result of globalization (Akkoyunlu & Yılmaz, 2005; Akpınar & Aydın, 2007; Doğan, 2012). The education system changes and renews itself in parallel with these conditions (Kösterelioğlu & Özen, 2014). In recent years, signs of constructivist approaches have been seen in the curriculum, which has had update attempts as an effect of changes in Turkey's education system. Briefly, the constructivist approach says that knowledge is individually formed, and this process occurs thanks to an individual's active interactions with their own environment (Baki, 2008). Consequently, students have an active role in the process of generating the knowledge that one's social environment and culture create in order to make learning permanent and functional (Gürol, 2002). This approach brings new perspectives and concepts to education and can be summarized as student-centered and lifelong education (Akpınar & Gezer, 2010). The most concrete sign that education systems are formed by new understandings are that curriculum is certainly known as the road-map of education activities (Gözütok, 2003). Curricula are the most significant central components of a country's educational system (Tas, 2007; Yesilyaprak, 2006). Curriculum is always open for improvement, because innovations reflected in the education system are observable to the extent that they are a part of the curriculum (Gözütok, 2003; Kösterelioğlu & Özen, 2014; Yapıcı & Demirdelen, 2007). Concordantly, the Ministry of National Education (MEB) has begun curriculum-development studies through the innovations and developments they've made in the education system since 2004 within the scope of a constructivist approach (Doğanay & Sarı, 2008). With the 2004 decision of the Board of Education and Discipline, Turkish, Mathematics, Social Sciences, and Science and Technology curricular classes prepared for 1st-5th graders were put into effect during the 2005-2006 academic year with developments that were able to reflect student-centered and constructivist approaches. Also, with the Board's 2005 decision, some changes were brought about in the Mathematics, Social Sciences, and Science and Technology curriculum for 6th-8th graders; with the Board's 2006 decision, Music, Visual Arts, Religion and Ethics, Revolution History, Physical Training, and English curriculum were also changed for 1st-8th graders. Additionally, the Board of Education and Discipline's 2008 decision caused Mathematics, Chemistry, Physics, Biology, and Geometry curricular developments for secondary education to start being applied during the 2009-2010 academic year. Finally, with the Board's 2013 decision, changes have gradually been made to the Mathematics (5th, 6th, 7th, and 8th grades), Science (3rd, 4th, 5th, 6th, 7th, and 8th grades), English (2nd, 3rd, 4th, 5th, 6th, 7th, and 8th grades) curricula and Math, Physics, Chemistry, Biology and Geometry curricula for high schools (see URL-1).

A curriculum can only be determined to be valid and effective after it has been applied and the outcome assessed. As a consequence, curricula need to be considered regularly and systematically in terms of potential changes (Ertürk, 1972; Saylan, 2001). Although these assessments hold great importance for determining considerations

when developing curricula in order for the next one to be more successful, it is hard to tell whether the Board of Education and Discipline have made profound use of the research results.

The Aim of Study

It is unimaginable that an education system would be indifferent to changes in the educational field in keeping pace with the 21st century (Özdemir, 2000; Özden, 1999). In fact, these curriculum changes shape an important part of education reform change (Sahlberg, 2006). Education reform change is a structuring that all countries have given priority in recent years (Doğan 2012; Sahlberg, 2006). However, the attempts to change Turkey's education system cannot be said to have been conducted successfully (Erdoğan, 2012). Frequent changes in the curriculum can be shown as an example of this (Özdemir, 2000). This study intends to bring forth the current situation of curriculum studies. When analyzing the literature, various studies are found to have been conducted using the technique of content analysis in order to observe general trends in different disciplines like science, computers, and so on (Arık & Türkmen, 2009; Erdoğan, Marcinkowski, & Ok, 2009; Göktaş, Küçük et al., 2012; Göktaş, Hasançebi et al., 2012; Oruç & Ulusoy, 2008; Sandelowski & Barroso, 2003; Ulutaş & Ubuz, 2008). There have also been a few studies that had analyzed curriculum studies in the terms of the number of studies, discipline, sampling, data collection tool, and research method (Akpınar, Dönder, & Karahan, 2013; Erdoğan, Kayır, Kaplan, Aşık, & Akbunar, 2015; Ozan & Köse 2014; Kurt & Erdoğan, 2015). However, different from those studies, this one intends to also bring forth the aims of current curricula and the results obtained systematically according to these aims, thus shedding light on both program development and program evaluation studies.

This study aims to collect and analyze research that has been performed from 2000–2014 in relation to curricula. At the beginning of the new century, the Turkish government began to develop curricula under the framework of an emergency action plan. In studies carried out between 2000 and 2014, one frequently analyzed topic has been about this work on curricula and its effects on teachers, students, and society. Such reform movements have also been observed in Europe and the USA. Therefore, the findings of this study are significant in that it will provide information about all of these efforts. In order to achieve this goal, the following research questions have been determined for the years 2000-2014:

- How many studies related to curriculum were carried out?
- How have the studies been distributed in relation to curriculum in terms of disciplines?
- How has the curriculum distribution of the studies been in terms of sample used?

- Which research methods were used in these studies?
- Which data collection techniques were used in these studies?
- What were the aims of these curricula-related studies?
- What results were obtained from these studies' aims?

Method

This study employs the document analysis method. A document is a written source of reference that makes possible an in-depth description and explanation of the investigated issue (Yıldırım & Şimşek, 2008). Document analysis, on the other hand, refers to analyzing written sources that contain information about the investigated concepts (Çepni, 2007; Yıldırım & Şimşek, 2008). Furthermore, document analysis is an established research method that has been applied to make valid and reliable inferences using texts (Krippendorff, 2004).

Data Sources and Data Collection

While identifying the studies for review, the following points were taken into consideration: study participants should be Turkish and the studies should have been carried out by Turkish scholars. In addition, only studies carried out between 2000 and 2014 were chosen. Articles whose full text could not be accessed were not included in the study. The articles were searched using two SSCI international journals based in Turkey, 26 journals published by education faculties, and two peerreviewed journals. Studies included in the research were found using the Google Academic search engine, TÜBİTAK ULAKBİM DergiPark, and EBSCOhost-ERIC databases. In order to find the relevant articles, the key words *curriculum* and *curriculum evaluation* were searched.

Following the first search, a total of 167 articles were found, but four of them were eliminated because they were about achievement tests. During this process, 154 articles in 30 journals were accessed. Table 1 shows the journals' titles and the number of articles published in each journal.

| Table 1 Articles Published in Journals | | | |
|--|----|--|---|
| Journal Name | f | Journal Name | f |
| Journal of Ministry of Education | 12 | Uşak University Journal of Social Education | 5 |
| Journal of Kazım Karabekir Education Faculty | 9 | Ankara University Journal of Faculty of Education Sciences | 5 |
| Educational Sciences: Theory & Practice | 8 | Çukurova University Journal of Education | 4 |
| Mehmet Akif University Journal of Education | 8 | Erzincan University Journal of Education | 4 |
| Uludağ University Journal of Education | 8 | İnönü University Journal of Education | 4 |
| Journal of Kırşehir Education Faculty | 7 | Bartın University Journal of Education | 4 |
| Journal of Gazi Education Faculty | 7 | Education and Science | 3 |
| Journal of Ziya Gökalp Education Faculty | 7 | Mersin University Journal of Education | 3 |
| Pamukkale University Journal of Education | 7 | Journal of Theory and Practice in Education | 3 |
| Abant İzzet Baysal University Journal of Education | 6 | Journal of Necatibey Education Faculty | 3 |
| Balıkesir University Journal of Social Education | 6 | Bayburt University Journal of Education | 2 |
| Hacettepe University Journal of Education | 6 | Amasya University Journal of Education | 2 |
| Yüzüncü Yıl University Journal of Education | 6 | Ege University Journal of Education | 2 |
| Journal of Buca Education Faculty | 6 | Turkish Journal of Computer and Mathematics Education | 1 |
| Sakarya University Journal of Education | 6 | Erciyes University Journal of Education | 0 |

Each eligible article was coded A1, A2, A3, and so forth, and a matrix was developed based on the research questions. The matrix included the code, publication year, related discipline, the sample, research method, data collection technique, aim, and result. Table 2 provides a matrix sample.

Table 2
Matrix Sample Used in Data Collection

| Code | Year | Discipline Grade | Sample | Research method | Data collection techniques | Aim | Result |
|------|------|----------------------|---------|--------------------|----------------------------|---------------------------------------|--|
| A1 | 2005 | General (1st-5th) | Teacher | Qualitative | Open-ended questions | Applicability of the curriculum | In-service training courses are adequate -Time is inadequate -Crowded classrooms -Material lacking -Difficulty establishing concepts with daily life |

Data Analysis

For purposes of data analysis, two qualitative analysis techniques, descriptive and thematic content analysis, were used in conjunction. Descriptive content analysis refers to systematic analyses that involve the discussion of studies on a specific topic leading to a descriptive assessment of trends and research results (Sozbilir, Kutu, & Yaşar, 2012). In other words, quantitative and qualitative studies, performed by themselves, are reviewed and categorized; this leads to identifying the general trends in the field from the viewpoint where researchers are shown the overall trends that are involved or are related to the field (Selçuk, Palancı, Kandemir, & Dündar, 2014).

Thematic content analysis, on the other hand, entails synthesizing and interpreting studies on a given topic from a critical perspective by developing themes or basic templates (matrices/templates). Such efforts then lead to a detailed presentation of the overall structure of the issue, which are investigated from a holistic perspective (Au, 2007). In a nutshell, thematic content analysis entails a qualitative perspective regarding studies performed in a field; this leads to a presentation of contrasts and similarities on a comparative basis. In this context, descriptive content analysis was applied for analyzing Research Problems 1-5, while the sixth and seventh research problems were subjected to thematic content analysis.

Table 2 was used in the data-analysis process. First off, the answer to the first research question was determined by looking at the curricula in the table and the number of studies carried out according to year (see Figure 1). Then, the second research problem was answered by showing the frequency of the number of disciplines in the chosen studies (see Table 4). The third research problem was answered by showing the frequency of sample types (see Figure 2). The fourth research problem was answered by showing the frequency of method types (see Figure 3). The fifth research problem was answered by showing the frequency of data-collection tool types (see Figure 4). For the sixth research problem (again see Table 2), the aim of curriculum studies by year, as well as their frequency, was determined (see Figure 5). However, more than one aim was obtained from some studies. Meanwhile, the answer to the seventh research problem presents the aims, the themes, and results obtained from these studies, as well as the codes (see Tables 5, 6, 7, and 8). Moreover, the disciplines for these results and their frequency were also determined. This enabled the aims, fields of discipline, and results of the curriculum studies to be presented easily. Also, the number of results in each discipline has clearly been presented. Table 3 shows how the encoding was performed. As seen in Table 3, in-service courses that were conducted with pre-school disciplines with the aim of analyzing the curriculum's practicality were determined to be insufficient. All of the above steps helped reveal the frequency of individual codes pertaining to the identified themes.

Table 3 *Coding Sample*

| Theme | Code | Related discipline | Number of studies (f) |
|------------------|----------------------|---|-----------------------|
| A2. Curriculum's | In-service training | Pre-School | 4 |
| Applicability | courses are adequate | Life Sciences | 3 |
| | | Mathematics (6 th -8 th) | 5 |
| | | Geography (9th-12th) | 4 |
| | | Biology (9th-12th) | 2 |
| | | Chemistry (9th-12th) | 4 |
| | | Literature (9th-12th) | 3 |
| | | General (1 th -5 th) | 10 |
| Total | | | 35 |

Validity and Reliability of the Research

In order to establish internal consistency (reliability) of the encoding, data were independently encoded by the first researcher twice. In order to prevent recollection of related encodings from being a factor, the researcher took a one-month break between the first and second encoding. Next, the two encodings were compared with each other and reliability was calculated using Miles and Huberman's (1994) formula of reliability, [agreement / (agreement + disagreement)] x 100. The Pearson correlation coefficient between the two encodings was calculated as .98. Encodings were corrected after this process, and 10% of the encoded data (15 articles) were chosen at random and encoded by two researchers; 100% consistency was determined between these two encodings.

Findings

This section first presents information about the 154 studies that were reviewed, including the publication year, discipline, sampling, research method, and data collection techniques (see Appendix 1). Then each study is discussed in detail, with the maximum and minimum values in each category being indicated. The last step develops the thematic codes that arise connected to the aims and conclusions of these studies

In Appendix 1, studies that only used documents as data sources were left blank in the sample column. As can be seen in Appendix 1, several studies are found dealing with the curriculum of different disciplines. In these studies, different samples and data collection techniques were used. The most studies were seen to be carried out in 2013 with teachers. Furthermore, the qualitative approach was found to be employed most frequently as a research method, and documents were used most frequently as data sources. Figure 1 shows the distribution of studies by year of publication.

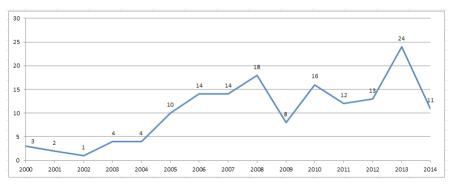


Figure 1. Studies by year of publication.

Figure 1 indicates that the least amount of studies was carried out between 2000 and 2004 for the years 2000-2014. The number of studies increased between 2005 and 2009. These types of studies decreased in 2009 but increased again in 2010. In 2011 and 2012, the number of studies decreased. However, it increased in 2013. In fact, 2013 was the year the most studies were carried out.

Table 4 shows the distribution of studies in terms of discipline.

Table 4
Studies by Related Disciplines

| Disciplines | 1 st | 1st-5th | 4th-5th | 6 th -8 th | 4th-8th | 9th-12th | 1st-12th | Total |
|-------------------|-----------------|---------|---------|----------------------------------|---------|----------|----------|-------|
| Pre-School | 6 | | | | | | | 6 |
| Reading-Writing | | 3 | | | | | | 3 |
| Life Sciences | | 6 | | | | | | 6 |
| Turkish | | | 4 | 6 | | | | 10 |
| Social Sciences | | | 6 | 7 | 7 | | | 20 |
| Science | | | 7 | 9 | 4 | | | 20 |
| Mathematics | | | 6 | 6 | | 2 | | 14 |
| English | | | 1 | 2 | 2 | 1 | | 6 |
| Visual Arts | | | 1 | | | 1 | | 2 |
| Music | | | 1 | 2 | | | 1 | 4 |
| Physical Training | | | | 2 | 1 | 1 | | 4 |
| History | | | | 1 | | 1 | | 2 |
| Citizenship | | | | 1 | | 1 | | 2 |
| Geography | | | | | | 6 | | 6 |
| Biology | | | | | | 3 | | 3 |
| Chemistry | | | | | | 4 | | 4 |
| Literature | | | | | | 4 | | 4 |
| General | | 16 | | 1 | 1 | 3 | 3 | 32 |
| Others | | 1 | | | | 5 | | 6 |
| Total | 6 | 26 | 26 | 37 | 23 | 32 | 4 | 154 |

As can be seen in Table 4, the majority of studies are concerned with general evaluation of the education curricula for grades 6 through 8. This is followed by studies evaluating the Science, Social Sciences, Mathematics, and Turkish curricula. Only one study was concerned with evaluating the following disciplines' curricula: History of Arts, Religious Culture and Ethics, Guidance, Ottoman Turkish, Sociology, and Geometry. These studies were grouped under the category *others*. Table 4 also shows that the majority of studies was about 1st-5th grade curricula, whereas the least amount of studies were about pre-school curricula. Figure 2 presents statistical information about the studies' samples.

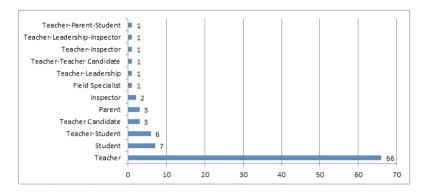


Figure 2. Studies' samples.

Although 154 studies were analyzed in this research, Figure 2 shows samples from the 93 studies that made an effort to document their sample. Figure 2 shows the vast majority of studies were carried out with teachers, followed by students.

Figure 3 presents the distribution of studies by its adopted research method.

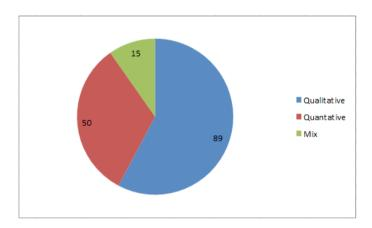


Figure 3. The studies' research methods.

As can be seen in Figure 3, the qualitative research approach was employed most often in studies. The quantitative research approach was also employed in studies. The combined use of qualitative and quantitative research approaches was found less often. Figure 4 presents the data collection techniques used in studies.

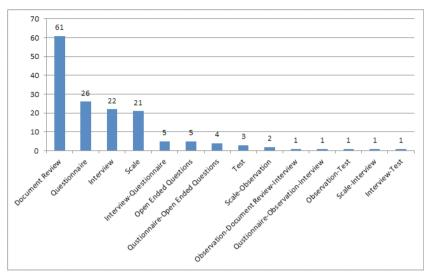


Figure 4. The studies' data collection techniques.

As can be seen in Figure 4, the most frequently used data-collection technique in studies is the document review. Curricula were also selected as documents. This is followed by survey questionnaires, interviews, and scales. In addition, some studies also collected data using open-ended questions and tests. Most studies were found to only employ one data-collection tool, while fewer studies, however, employed more than one data-collection tool. Figure 5 presents the data regarding the studies' aims.

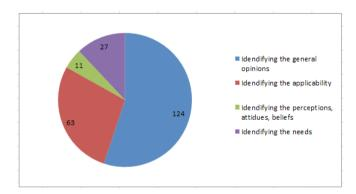


Figure 5. The studies' aims.

Figure 5 shows that studies mostly aimed at analyzing curricula in terms of identifying general opinions about the curriculum and its applicability. In addition, some studies also aimed at identifying the needs of teachers and their perceptions or attitudes towards the curriculum. Some studies also had more than one aim: identifying general opinions about curriculum and about its applicability were found to be targeted simultaneously.

Table 5 presents the theme-coded data about studies that aimed to identify general opinions about the curriculum.

| Table 5 | |
|--------------------------------------|----|
| General Opinions about the Curricula | ит |

| General Opinions about the Curriculum | |
|--|--|
| Thematic codes related to general opinions about the curriculum ($f_{total} = 124$) | Disciplines (Grades) |
| Sufficient content ($f = 38$) | Life Sciences, Social Sciences (6 th -8 th); Literature (9 th -12 th); Social Science (4 th -5 th); Science and Technology (4 th -8 th); Mathematics (6 th -8 th); Turkish (6 th -8 th); General (1 st -5 th); General (1 st -12 th); Music (1 st -12 th); Visual Arts (9 th -12 th); Geography (9 th -12 th); English (4 th -5 th); Religious Culture and Ethics (9 th -12 th) |
| Knowledge and skills are balanced ($f = 13$) | Social Sciences (4 th -8 th), Geography (9 th -12 th), Pre-School, Turkish (6 th -8 th), Citizenship (9 th -12 th) |
| Individual differences among students are taken into consideration ($f = 14$) | Social Sciences (4th-8th), Science and Technology (6th-8th), Mathematics (6th-8th), Visual Arts (4th-5th), Guidance (1st-5th), Literature (9th-12th), Social Sciences (4th-5th), English (4th-5th) |
| Avoids path memorizing and encourages students to do research ($f = 37$) | Social Sciences (4th-8th); Science and Technology (4th-5th); Mathematics (6th-8th); General (1st-5th); Reading-Writing; Mathematics (4th-5th); Mathematics (6th-8th); Phys. Ed. (6th-8th) |
| Students can easily relate the courses with daily life ($f = 28$) | Science and Technology (4 th -5 th), Guidance (1 st -5 th), Chemistry (9 th -12 th), Science and Technology (4 th -8 th), Mathematics (6 th -8 th), Social Sciences (6 th -8 th), Literature (9 th -12 th), Life Sciences, Social Sciences (4 th -5 th), Science and Technology (4 th -8 th), English (4 th -5 th) |
| Goals are consistent with courses ($f = 10$) | Science and Technology (6^{th} - 8^{th}), Chemistry (9^{th} - 12^{th}), Pre-School, English (4^{th} - 8^{th}) |
| Clear and well-established learning objectives $(f=13)$ | Mathematics (4 th -5 th), Mathematics (6 th -8 th), Literature (9 th -12 th), Science and Technology (6 th -8 th), Turkish (4 th -5 th) |
| Covers changes in the world ($f = 19$) | Biology (9 th -12 th), Literature (9 th -12 th), Science and Technology (6 th -8 th), Pre-School, Sociology (9 th -12 th), Mathematics (4 th -5 th), Mathematics (6 th -8 th) |
| Proper measurement and assessment for realizing goals $(f = 3)$ | Social Sciences (6 th -8 th) |
| More applicable ($f = 1$) | Music (6 th -8 th) |
| More fun $(f=2)$ | Phys. Ed. (9 th -12 th), Turkish (4 th -5 th) |
| More boring $(f = 6)$ | Geography (9 th -12 th), General (1 st -5 th) |
| Needs assessment/incomplete ($f = 1$) | General (1st-12th), General (4th-8th) |
| Less useful $(f=1)$ | Chemistry (9 th -12 th) |
| Does not take individual differences among students into consideration ($f = 3$) | Chemistry (9 th -12 th), Ottoman Turkish |
| Uses more material $(f=1)$ | Turkish (4 th -5 th) |
| Heavy load for research homework $(f = 1)$ | Social Sciences (4 th -5 th) |
| Textbooks inadequate $(f=4)$ | General (1 st -5 th), General (1 st -5 th), Geography (9 th -12 th) |
| Learning objectives are not consistent with activities $(f = 4)$ | Life Sciences, History (9 th -12 th) |
| Most students haven't acquired all stated learning objectives by activities' end $(f = 5)$ | Social Sciences (4th-5th), Mathematics (6th-8th), Music (6th-8th), Citizenship (6th-8th) |
| Knowledge and skills unbalanced $(f = 3)$ | Mathematics (4 th -5 th), History (9 th -12 th) |
| Insufficient content $(f=15)$ | Reading-Writing, Social Sciences (4 th -8 th); Turkish (4 th -5 th); English (9 th -12 th); Chemistry (9 th -12 th); English (6 th -8 th); Social Sciences (4 th -5 th); General (9 th -12 th); Literature (9 th -12 th) |
| Higher teacher dependency $(f=3)$ | Social Sciences (4 th -5 th), Geography (9 th -12 th) |
| Comprehending content is unclear through activities ($f = 5$) | Social Sciences (4th-8th), Geography (9th-12th), Turkish (6th-8th) |

As can be seen in Table 5, studies with the aim of identifying general opinions about curriculum concluded that the curriculum avoids memorization and encourages students to do research, the curriculum's aims are consistent with the courses, and the curriculum can be easily related to daily life. Additionally, the content has been improved and covers changes occurring in the world. Table 6 presents the thematic codes about the studies aimed at identifying the curriculum's applicability.

| Table 6 | | |
|---------------|--------|------------|
| Applicability | of the | Curriculum |

| Disciplines (Grades) |
|---|
| Pre-School |
| Pre-School, Life Sciences, Mathematics (6 th -8 th); Geography (9 th -12 th); Biology (9 th -12 th); Chemistry (9 th -12 th); Literature (9 th -12 th); General (1 st -5 th); General (4 th -8 th) |
| Pre-School, Science and Technology(6 th -8 th); Mathematics (4 th -5 th); Mathematics (6 th -8 th); General (1 st -12 th); Music (6 th -8 th); Geometry (9 th -12 th); Geography (9 th -12 th); Biology (9 th -12 th); English (6 th -8 th); General(1 st -5 th) |
| Social Sciences (4 th -5 th), Science and Technology (4 th -5 th), History (9 th -12 th), History of Art (9 th -12 th), Music (6 th -8 th), Visual Arts (9 th -12 th), Biology (9 th -12 th), Literature (9 th -12 th), Guidance (1 st -5 th), Music (4 th -5 th), General(1 st -5 th), Physical Training (6 th -8 th), English (4 th -8 th) |
| Science and Technology (4 th -5 th), History(6 th -8 th), Guidance (1 st -5 th) |
| Science and Technology (4 th -5 th), Geometry (9 th -12 th), Chemistry (9 th -12 th) |
| Mathematics (4 th -5 th), Phys. Ed. (1 st -8 th), Visual Arts (4 th -5 th), Geometry (9 th -12 th), Chemistry (9 th -12 th), English (6 th -8 th), Music (4 th -5 th), General (1 th -5 th), Phys. Ed. (6 th -8 th) |
| General (1 st -5 th), General (6 th -8 th), Geometry (9 th -12 th), Chemistry (9 th -12 th), Mathematics (6 th -8 th), Geography (9 th -12 th), Biology (9 th -12 th), Chemistry (9 th -12 th) |
| General (1 st -12 th) |
| History of Art (9 th -12 th), Visual Arts (4 th -5 th), Literature (9 th -12 th) |
| Phys. Ed. (9 th -12 th), Geometry (9 th -12 th), Music (4 th -5 th), |
| Geometry (9th-12th), History of Art (9th-12th), Music (4th-5th) |
| Biology (9 th -12 th), Chemistry (9 th -12 th), Geometry (9 th -12 th) |
| Literature (9 th -12 th) |
| General (1 st -5 th) |
| |

As can be seen in Table 6, studies dealing with the opinions about the curriculum's applicability commonly found that the major barriers against curricular implementation are crowded classrooms, inadequate lesson duration, lack of materials, insufficient inservice training courses, and that the curricular incompatibility with the exam system. Table 7 presents the thematic codes derived from studies that analyzed perceptions, attitudes, and beliefs towards the curriculum.

| Table 7 | | | | | | | |
|-------------|-----------|-----|---------|---------|-----|---------|-----|
| Percentions | Attitudes | and | Reliefs | towards | the | Curricu | lum |

| Perceptions, Attituaes, and Beilejs towards the | Curriculum |
|---|--|
| Thematic codes about perceptions, attitudes and beliefs towards the curriculum $(f = 11)$ | Disciplines/Grades |
| Teachers who are familiar with the curriculum believe in their success $(f = 2)$ | Science and Technology (4 th -5 th) |
| Teachers have a positive approach towards using materials in class $(f=4)$ | Social Sciences (6th-8th) |
| Teachers have a positive approach towards the curriculum's applicability $(f = 3)$ | Social Sciences (4th-5th), Social Sciences (6th-8th), Science and Technology (4th-5th) |
| Students have a positive approach towards the curriculum's applicability $(f = 2)$ | Social Sciences (6 th -8 th), Science and Technology (4 th -8 th) |
| Teachers do not believe in the curriculum $(f = 8)$ | Pre-School, Science and Technology (6 th -8 th), Mathematics (4 th -5 th), Mathematics (6 th -8 th), Turkish (4 th -5 th), General (1 st -5 th), General (4 th -8 th), Pre-School, Physical Training (9 th -12 th) |
| Teachers have a negative approach towards using materials in class $(f=1)$ | Life Sciences |
| Teachers have a negative approach towards the amount of measurement and assessment $(f=10)$ | Social Sciences (4 th -5 th), Science and Technology (6 th -8 th), Mathematics (4 th -5 th), Mathematics (6 th -8 th), Turkish (4 th -5 th), General (1 st -5 th), General (4 th -8 th), Pre-School, Physical Training (9 th -12 th), Chemistry (9 th -12 th) |
| Leaders have a negative approach towards the amount of measurement and assessment $(f=1)$ | General (1 st -5 th) |
| Leadership takes the curriculum more seriously than teachers $(f = 1)$ | General (1 st -5 th) |
| Teachers have a negative approach towards the curriculum's applicability $(f = 4)$ | Science and Technology (4 th -5 th), Chemistry (9 th -12 th), English (9 th -12 th) |
| Students have a positive approach towards the curriculum's applicability $(f = 3)$ | Social Sciences (6 th -8 th) |
| Teachers are not reluctant to be innovative (<i>f</i> = 3) | General (4 th -8 th) |
| Teacher candidates feel measurement and assessment to be inadequate (f=2) | General (1 st -5 th) |
| Teacher candidates feel incompetent about measuring and assessing $(f=1)$ | Phys. Ed. (1 st -8 th), English (4 th -8 th) |
| | |

As can be seen in Table 7, studies dealing with analyzing the perceptions, beliefs, and attitudes towards the curriculum found that participants mostly don't believe in the curriculum and regard the amount of assessment and measurement to be unnecessary. Table 8 presents the thematic codes derived from studies that analyzed participants' curricular needs.

| Table 8 | |
|---------------------|--|
| Participants' Needs | |

| т интегранты тесаы | |
|--|---|
| Thematic codes related to needs of the participants ($f = 27$) | Disciplines/Grades |
| Teachers have insufficient information about the curriculum ($f = 23$) | Pre-School, Mathematics (4 th -5 th), Geometry (9 th -12 th), Phys. Ed. (9 th -12 th), General (1 st -5 th), General (9 th -12 th), Geography (9 th -12 th), Biology (9 th -12 th), Chemistry (9 th -12 th) |
| Teachers feel incompetent about being able to apply the curriculum ($f = 20$) | Science and Technology (4 th -5 th), Mathematics (4 th -5 th), Turkish (4 th -5 th), General (1 st -5 th), General (9 th -12 th), Chemistry (9 th -12 th), Guidance (1 st -5 th) |
| Teachers feel incompetent about being able to measure and assess ($f = 24$) | General (1 st -5 th), History (9 th -12 th), Geography (9 th -12 th), Biology (9 th -12 th), Chemistry (9 th -12 th), Guidance (1 st -5 th), English (4 th -5 th) |
| Teacher candidates feel incompetent about being able to measure and assess $(f=2)$ | General (1st-5th) |
| Teachers need guide books $(f=2)$ | Biology (9 th -12 th) |

As can be seen in Table 8, studies dealing with identifying needs frequently found that participants did not know the curriculum, nor did they know how students could achieve the learning objectives; they also had difficulty in measuring and assessing.

Discussion

Curricula are among the most important means of projecting the effects of changes on an educational environment observed in a given education system (Ayas, Çepni, & Akdeniz, 1993; Güven & Iscan, 2006; Lönnqvist, Horn, & Berktay, 2005). This is why efforts to assess curriculum are most crucial. A glance at the findings reveals that curriculum evaluation analyses have been ascribed great importance in Turkey, as well (see Figure 1). Yet the number of such analyses tends to fluctuate over time. As can be seen in Figure 1, there was an increase in the number of studies related to curriculum in 2005, 2007, 2010, and 2013. In these same years, the curriculum had been subjected to updates in accordance with decisions from the Board of Education and Discipline (see T.C. Millî Eğitim Bakanlığı Talim ve Terbiye Kurulu Başkanlığı, n.d.). The increase in the number of studies can be said to be based on these studies on the updated curriculum.

According to Table 4, analyses focused on curriculum were more often than not focused on general evaluations of the 6th-8th grade curricula. General evaluations of 9th-12th grade curricula constitute the second most frequent category. This is a probable result from the importance of placement tests taken at the end of 8th grade, as these tests determine which high school individual students will attend. In the same vein, 12th grade ends with a set of exams that play a defining role in the university admission system. Therefore, one can forcefully argue that these grades are more emphasized, given their relatively greater impact on students' lives. Another point to note is that studies analyzing pre-school curricula are few and far between,

given that a quite a number of studies entailed a general evaluation of 1st-5th grade curricula. Ozan and Köse's (2014) study also observed the limited focus on preschools in terms of curriculum analyses. When considering that study habits, which students gain between first and fifth grade, affect the rest of their school life (Bümen, 2005), researching this period in depth could be a favorable case. Nevertheless, 75% of the knowledge a person learns is formed from birth until the age of six (Bloom, 1998). Furthermore, as the pre-school era plays the largest role in shaping students' educational careers and instilling basic knowledge, identify what exactly students need to be provided in this period is crucial. For this reason, further emphasis and stronger focus on the pre-school period is required. On the other hand, a glance at curricula analyses broken down with reference to specific disciplines reveals that fundamental disciplines such as social sciences, science, mathematics, and Turkish language are prioritized more compared to others such as physical education, music, and arts. The studies by Erdoğan et al. (2005), Kurt and Erdoğan (2015) also arrived at similar results. This is perhaps a consequence of applying numerous exams that play major roles in shaping students' futures in Turkey, and the weight fundamental disciplines have in such exams. Yet one should not forget that classes such as physical education, arts, and music make positive contributions to students' thinking skills, as well as improving their achievement levels in other courses. This is why these classes' curricula also merit detailed analysis.

It can be seen in Figure 2, which summarizes the sample group related to curriculum studies, that studies have mostly been conducted with teachers. Another finding by Kurt and Erdoğan (2015) was that the curriculum evaluation analyses had also been performed mostly with teachers. Teachers are the ones who apply the alterations and approaches that the curriculum supports (Fullan, 1993; Keys, 2003; Norman, 2001). Teachers serve as a bridge between the curriculum and students, so teachers' thoughts, feelings, and application-oriented opinions about the curriculum have great importance (Kilpatrick, 2009). Hence, checking up on teachers' thoughts about the updated curriculum is essential. Nonetheless, attention has been drawn to the limited number of studies performed with students, those most affected by curriculum changes. Education systems that do not give room to student thoughts cannot be expected to be successful (Levin, 2000). Students may notice some problems that the teachers and members who had updated the curriculum failed to notice. Looking at problems from students' standpoints and giving importance to their point of view may fix the problems that come up in educational applications (Heshusius, 1995). Another matter that has drawn attention is the lack of expert views in related fields showing up frequently in curriculum studies. Yet a curriculum's success depends on its strength in terms of insight into the field (Karahan, 2009). In this vein, program evaluation studies should make more frequent reference to experts' views.

Additionally, this content analysis can be understood to have generally interpreted data collected generally from one kind of sample in the studies. Few studies used two or more samples. In fact, the period of change may manifest more details by considering all stakeholders that affect one another directly in the education process (Fullan, 1993). The literature has emphasized that studies with a focus on change in education should use a variety of samples (Werdell, 2009). As a result, researchers have been suggested to use students as a sample in future studies, as well as to conduct studies with more than one sample.

Figure 3, which summarizes the work of the research methods related to the curriculum, shows that qualitative research methods have been generally preferred in studies. Ozan and Köse's (2014) study, which provided a content analysis of curricula developed since 2005, led to a parallel conclusion and observed that the qualitative research method was employed most often in terms of curricula analyses. One noteworthy point is the limited number of mixed studies that combined qualitative and quantitative research. Studies by Akpınar, Dönder, and Karahan (2013), Erdoğan et al. (2015) that entailed curricula content analyses also reached similar results and found that the mixed method has seen only limited application. By using various methods with the help of mixed methods research, events can be brought together, analyzed, and presented in a healthier framework (Greene, 2005; Gökçek, 2008). Mixed methods research has the advantage of being both qualitative and quantitative, and produces more precise and accurate data in term of its application (Çepni, 2007). Researchers can be recommended to use the mixed method in future studies on curriculum by taking into consideration its stated advantages.

Figure 4, which summarizes the data collection techniques used in curricularelated studies in the literature, shows that the studies have generally benefited from document review as a data collection technique. After documents, studies were seen to benefit from questionnaires, interviews, and scales, respectively. Another remarkable point is seeing that observation has not taken place as as a data collection technique. Akpınar, Dönder, and Karahan (2013) concluded in their theses related to the effectiveness of applying primary school curriculum that questionnaires and interviews had mostly been used, whereas observation had not occurred as a data collection technique. Similarly, Erdoğan et al.'s (2015) study on the basis of curriculum content analyses revealed that observation was seldom used as a data collection technique in studies. Written sources ensure the detailed description and disclosure of investigated cases (Yıldırım & Şimşek, 2008), whereas observations provide researchers with first-hand data (Ekiz, 2009; Yıldırım & Şimşek, 2008). Only one kind of data collection technique similar to sample selection was determined to have been used in the studies, as well as there being quite a limited number of studies with two or more data collection techniques. Each and every data collection

technique has its own advantages and disadvantages (Çepni, 2007). Thus, it could be suggested to researchers to use observation more often as a data collection technique for future curriculum-related studies and to conduct their research by using more than one data collection technique. Meanwhile, studies regarding curriculum have shown that studies infrequently apply more than one data collection technique (Akpnar, Dönder, & Karahan, 2013; Erdoğan et al., 2015; Ozan & Köse, 2014).

Figure 5 summarizes the topics and aims of curricula-related studies and shows them to have been aimed at determining opinions related in the literature to curriculum applicability and the general views on this. Similarly, Akpnar, Dönder, and Karahan (2013) concluded in their theses related to the effectiveness of curriculum applications that they aim mostly to determine opinions related to curriculum applicability, in particular, teacher's opinions. Although studies specifying the applicability of curriculum are high in number, it is worth noting that most did not use the observation method, which helps to reveal how curriculum is put into practice in the class environment. Determining the applicability of the curriculum only through questionnaires and interviews may not give very reliable results. The limited number of studies aimed at determining perceptions, attitudes, and beliefs on the learning objectives of curricula has also been pointed out. In this regard, more studies are needed in this area because determining the features with negative effects and removing them from the curriculum is the first step towards providing successful education (Lambdin & Preston, 1995). If teachers' beliefs, knowledge, and attitudes are used in education-related activities, they are believed to be more successful (Haney, Czerniak, & Lumpe, 1996). Additionally, an inadequate number of studies in the literature aimed at determining needs have clearly been seen. Yet determining what is needed is of the uttermost importance if a curriculum is thought to have problems (Balta & Eryılmaz, 2011).

Table 5 summarizes the results of studies aimed at determining general opinions about the curriculum and shows the conclusion that students are mostly encouraged to research rather than memorize, and that the goals are coherent with the lessons and can be easily associated with real life. In addition, the content has been improved and covers changes that occur in the world. These results can be seen as an indicator of the curriculum's success. These days, student-centered education is known to have an important role in solving education problems by drawing students away from memorization and providing students with the ability to structure knowledge not with questions like "What shall we teach?", "How shall we teach?", or "What shall we use to teach?", but with ones such as "What do students want to learn?", "What would students do to learn?", and "What would help students learn?" (Baki, 2008; Bery & Sharp, 1999; Hartly, 1987; Lea, Stehanson, & Tray, 2003). Students also need to associate newly learned notions with real life events to help meaningful

learning take place in education (Ayas & Özmen, 1998). Hence, this should be taken into consideration while developing curriculum (Ayas, Karamustafaoğlu, Sevim, & Karamustafaoğlu, 2001; MEB, 2010). Globalization has led to developments in each field, and this process also affects educational institutions (Sahlberg, 2006). Changes in economy, environment, policy, culture, history, and technology require making changes in educational systems in order for needs to be meet (Akpınar & Aydın, 2007; Guzman, 2003; Özdemir, 2000). Thus, improving content and seeing that it covers novel approaches is very significant.

As can be seen in Table 6, which summarizes the results of studies aimed at determining general opinions about the curriculum's applicability, the results are repetitive in terms of crowded classrooms; insufficient lesson time, materials, and in-service trainings; curriculum's incompatibility with the exam system; positive changes in content but little knowledge of curriculum; and in particular, experiencing difficulties in assessment and evaluation. Another finding of Erdoğan et al.'s (2015) study was that reasons similar to these presented the most important obstacles preventing healthy applications of curricula. Crowded classrooms create various negative influences both on students and teachers (Çınar, Temel, Beden, & Göçgen, 2004). Students are distracted easily, preserving class order becomes harder, and lecturing has to be used more in crowded classrooms. This situation leads to fatigue and a reduction in teacher motivation (Erden, 1998).

Nonetheless, students should be provided with adequate and appropriate material support while performing curriculum activities (MEB, 2010). When analyzing the curricula, suggestions for at least one activity related to each learning objective and teaching material were observed that could be used in almost every activity. Thus, serious malfunctions have been experienced when implementing the curriculum stemming from a lack of material (Kablan, Topan, & Erkan, 2013).

In-service training curricula are of great importance for teachers for reflecting the curriculum into the classroom environment. Many teachers do not know about the curriculum and need guidance implementing it (Ayyıldız, 2010; Horasan, 2012; Kete & Horasan, 2013). Research provides many types of curriculum, such as designed curriculum (planned by curriculum developers), implemented curriculum (used by teachers), and accessed curriculum (which is perceived and accessed by students; Howson & Wilson, 1986, Kilpatrick, 2009). Differences were reported among these program types, and the difference between designed curriculum and implemented curriculum is closely related to teachers' information about the program and educational needs (Doğanay & Sarı, 2008; Handal & Herrington, 2003). Atila's (2012) analysis also noted a similar conclusion, referring to the existence of differences between the official curriculum and the curriculum applied in practice.

Furthermore, the difference was found to be associated with insufficient information about the curriculum on the teachers' behalf, and shortcomings in terms of in-service trainings. In addition, while traces of process-oriented education (as opposed to result-oriented) have been encountered in the curriculum, traces of result-oriented education are seen in our current testing system. However, in order to be more applicable, the philosophies of curriculum and testing systems should show parallels with each other in the education system (Öztürk, 2013). Test-oriented approaches are regarded as one the major problems inhibiting the development of Turkey's educational system (Çepni, Kaya, & Küçük, 2002).

In general, some negative attitudes towards evaluating and assessing the curriculum have been determined to exist, as well as teachers and teacher candidates feeling inadequate mostly in terms of evaluation and assessment (see Table 7). Additionally, as shown in Table 8, studies performed to determine needs have shown that instructions on how to carry out the curriculum's assessment and evaluations are needed. Baykan, Ercan, and Erdoğan's (2011) study on the need for and obstacles to the use of complementary assessment and evaluation techniques recommended alongside the new curriculum has also emphasized that sufficient in-service trainings for teachers were not available with respect to curricular assessment and evaluation. Evaluation and assessment is an important tool for monitoring students' progress and for finding the curriculum's weaknesses and strengths. Thus, it is quite significant (Cansız-Aktaş & Baki, 2012). Teacher competency is one significant factor affecting the quality of education. The teaching profession requires subject-field information, as well as general cultural and pedagogical information and skills. One of the most significant qualities that teachers should have is the knowledge and skills related to measuring and assessing (Mertler, 1999; Zhang & Burry-Stock, 2003). In parallel with new understandings in learning theories, some changes have been made to the field of evaluation and assessment (Birgin, 2008). Using evaluation techniques and tools that reveal students' written and oral performances by supporting them, as well as assessments that highlight what students can do rather than what they cannot, is supported in curricula. Consequently, in-service trainings on evaluating and assessing should be given greater importance.

References

- Akkoyunlu, B., & Yılmaz, M. (2005). Türetimci çoklu ortam öğrenme kuramı [Generative theory of multimedia learning]. *Hacettepe Üniversitesi Eğitim Fakültesi Dergisi*, 28, 9–18.
- Akpınar, B., & Aydın, K. (2007). Türkiye ve bazı ülkelerin eğitim reformlarının karşılaştırılması [Comparison of educational reforms of Turkey and some countries]. *Fırat Üniversitesi Doğu Anadolu Bölgesi Araştırmaları Dergisi*, 6(1), 82–88.
- Akpınar, B., & Gezer, B. (2010). Öğrenen merkezli yeni eğitim yaklaşımlarının öğrenme-öğretme sürecine yansımaları [Learner-centered new educational paradigms and their reflections on the period of learning and teaching]. *Dicle Üniversitesi Ziya Gökalp Eğitim Fakültesi Dergisi*, 14, 1–12.
- Akpınar, B., Dönder, A., & Karahan, O. (2013). Yeni ilköğretim programlarının uygulamadaki etkililiğine ilişkin lisansüstü tezlerin analizi [Analysis of graduate theses on the efficiency of the new primary-school curricula]. İnönü Üniversitesi Eğitim Fakültesi Dergisi, 14(1), 75–86.
- Arık, R. S., & Türkmen, M. (2009, May). Eğitim bilimleri alanında yayımlanan bilimsel dergilerde yer alan makalelerin incelenmesi [Examination of articles in scientific journals published in the field of educational science]. Paper presented at I. Uluslararası Türkiye Eğitim Araştırmaları Kongresi, Çanakkale Onsekiz Mart University, Çanakkale, Turkey.
- Atila, M. E. (2012). Fen ve teknoloji dersi öğretim programındaki yapılandırmacılığa dayalı öğelerin öğretmenler tarafından algılanışı ve uygulanışı [Science and technology teachers perceptions and implementation of constructivist principles in science and technology curriculum] (Doctoral dissertation, Atatürk Üniversitesi, Erzurum). Retrieved from https://tez. yok.gov.tr/UlusalTezMerkezi/
- Au, W. (2007). High-stakes testing and curricular control: A qualitative meta synthesis. *Educational Researcher*, 36, 258–267.
- Ayas, A., & Özmen, H. (1998). Asit-baz kavramlarının güncel olaylarla bütünleştirilme seviyesi [Acid-base concepts level of integration with the current events]. In *III. Fen Bilimleri Eğitimi Sempozyumu Bildirileri Kitabı* (pp. 153–159). Trabzon, Turkey: Karadeniz Technical University.
- Ayas, A., Çepni, S., & Akdeniz, A. R. (1993). Development of the Turkish secondary science education. *Science Education*, 77(4), 440–443.
- Ayas, A., Karamustafaoğlu, O., Sevim, S., & Karamustafaoğlu, S. (2001, September). Fen bilgisi öğrencilerinin bilgilerini günlük yaşamla ilişkilendirebilme seviyeleri [Levels of the Information Science students to be able to relate to everyday life]. In *Yeni Bin Yılın Başında Fen Bilimleri Eğitimi Sempozyumu Bildirileri Kitabı* (pp. 458–462). İstanbul, Turkey: Maltepe Üniversitesi Eğitim Fakültesi.
- Ayyıldız, Z. (2010). Yeni lise Biyoloji öğretim programının öğretmen görüşlerine göre değerlendirilmesi [The assessment of the new high school biology curriculum according to the opinions of teacher] (Master's thesis, Abant İzzet Baysal University, Bolu, Turkey). Retrieved from https://tez.yok.gov.tr/UlusalTezMerkezi/
- Baki, A. (2008). *Kuramdan uygulamaya matematik eğitimi* [Mathematics education from theory to practice] (4th ed.). Ankara, Turkey: Harf Eğitim Yayıncılığı.
- Balta, N., & Eryılmaz, A. (2011). Turkish new high school physics curriculum: Teachers' views and needs [Special Issue]. Eurasian Journal of Physics and Chemistry Education, January, 72–88.
- Baykan, A. K., Ercan, U., & Erdogan, M. (2011, October). Barriers and needs regarding the implementation of new measurement and evaluation techniques; A review of research between 2005 and 2010. Paper presented at the An Oral Presentation on First International Conference on Curriculum and Instruction, Anadolu University, Eskişehir, Turkey.
- Bery, J., & Sharp, J. (1999). Developing student-centered learning in mathematics through cooperation. *Reflection and Discussion Teaching in Higher Education*, 4(1), 27–41.

- Birgin, O. (2008). Alternatif bir değerlendirme yöntemi olarak portfolyo değerlendirme uygulamasına ilişkin öğrenci görüşleri [Students' views about the application of portfolio assessment as an alternative assessment method]. *Türk Eğitim Bilimleri Dergisi*, 6(1), 1–24.
- Bloom, B. S. (1998). *İnsan nitelikleri ve okulda öğrenme* [Human characteristics and school learning] (D. A. Özçelik, Trans.). Ankara, Turkey: Milli Eğitim Basımevi.
- Bümen, N. (2005). Öğretmenlerin yeni ilköğretim 1-5.sınıf programlarıyla ilgili görüşleri ve uygulamaya hazırlayıcı bir hizmet içi çalışması örneği [Teachers' opinions about the new primary education curricula and the example of a preparatory workshop for practice]. *Ege Eğitim Dergisi*, 6(2), 21–57.
- Cansız-Aktaş, M., & Baki, A. (2013). Yeni ortaöğretim matematik dersi öğretim programının ölçme değerlendirme boyutu ile ilgili öğretmen görüşleri [Teachers' views about measurement and assessment part of new high school mathematics curriculum]. *Kastamonu Eğitim Dergisi*, 21(1), 203–222.
- Çepni, S. (2007). *Araştırma ve proje çalışmalarına giriş* [Introduction to research and project studies] (3rd ed.). Trabzon, Turkey: Celepler Matbaacılık.
- Çepni, S., Kaya, A., & Küçük, M. (2002). Yeni üniversite sınav sisteminin liselerdeki fizik öğretimine etkileri [The effects of the new university examination system on teaching high school physics in the university]. *Çukurova Üniversitesi Eğitim Fakültesi Dergisi*, 2(22), 16–20.
- Çınar, O., Temel, A., & Göçgen, S. (2004, July). *Kalabalık sınıfların öğretmen ve öğrenciye etkisi* [The impact of crowded classes on teachers and students]. Paper presented at XIII. Ulusal Eğitim Bilimleri Kurultayı, Malatya, Turkey.
- Doğan, Y. (2012). Fen ve Teknoloji dersi programında belirtilen yapılandırmacı etkinliklerin benimsenme düzeyi [Acceptance level of constructivist learning activities recommended by the science and technology curriculum]. *Kastamonu Eğitim Dergisi*, 20(1), 167–186.
- Doğanay, A., & Sarı, M. (2008). Öğretmen gözüyle yeni sosyal bilgiler programı: Adana ilinde bir araştırma [The new social studies curriculum from the teachers' point of view: A study in the Adana province of Turkey]. İlköğretim Online, 7(2), 468–484.
- Ekiz, D. (2009). *Bilimsel araştırma yöntemleri* [Scientific research methods]. Ankara, Turkey: Anı Yayıncılık.
- Erden, M. (1998). *Öğretmenlik mesleğine giriş* [Introduction to teaching profession]. İstanbul, Turkey: Alkım Yayınları.
- Erdoğan, İ. (2012). *Eğitimde değişim yönetimi* [Change management in education]. Ankara, Turkey: Pegem Akademi.
- Erdoğan, M., Kayır, Ç. G., Kaplan, H., Aşık, Ü. Ö., & Akbunar, Ş. (2015). 2015 yılı ve sonrasında geliştirilen öğretim programları ile ilgili öğretmen görüşleri: 2005–2011 yılları arasında yapılan araştırmaların içerik analizi [Teachers views on curriculum developed since 2005: A content analysis of the researches between 2005 and 2011]. *Kastamonu Eğitim Dergisi*, 23(1), 171–196.
- Erdoğan, M., Marcinkowski, T., & Ok, A. (2009). Content analysis of selected features of k–8 environmental education research studies in Turkey, 1997–2007. *Environmental Education Research*, 15(5), 525–548.
- Ertürk, S. (1972). *Eğitimde program geliştirme* [Curriculum development in education]. Ankara, Turkey: Yelkentepe Yayınları.
- Fullan, M. (1993). *Change forces: Probing the depths of educational reform* (3rd ed.). The New York, London and Philadelphia: Falmer Press.

- Gökçek, T. (2008). 6.sınıf matematik öğretmenlerinin yeni ilköğretim programına uyum sürecinin incelenmesi [Examination of sixth grade mathematics teachers? Adaption process to new elementary curriculum] (Doctoral dissertation, Karadeniz Technical University, Trabzon, Turkey). Retrieved from https://tez.yok.gov.tr/UlusalTezMerkezi/
- Göktaş, Y., Hasançebi, F., Varışoğlu, B., Akçay, A., Bayrak, N., Baran, M., & Sözbilir, M. (2012). Türkiye'deki eğitim araştırmalarında eğilimler: Bir içerik analizi [Trends in educational research in Turkey: A Content Analysis]. *Educational Sciences: Theory & Practice*, 12, 443–460.
- Göktaş, Y., Küçük, S., Aydemir, M., Telli, E., Arpacık, Ö., Yıldırım, G., & Reisoğlu, İ. (2012). Türkiye'de eğitim teknolojileri araştırmalarındaki eğilimler: 2000-2009 dönemi makalelerinin içerik analizi [Educational technology research trends in Turkey: A content analysis of the 2000-2009 decade]. *Educational Sciences: Theory & Practice*, 12, 177–199.
- Gözütok, F. D. (2003). Türkiye'de program geliştirme çalışmaları [Curriculum development study in Turkey]. *Milli Eğitim Dergisi*, *160*. Retrieved from http://dhgm.meb.gov.tr/yayimlar/dergiler/milli egitim dergisi/160/gozutok.htm
- Greene, J. C. (2005). The generative potential of mixed methods inquiry. *International Journal of Research and Method in Education*, 28(2), 207–211.
- Gürol, M. (2002). Eğitim teknolojisinde yeni paradigma: Oluşturmacılık [The new paradigm in educational technology: Constructivism]. *Fırat Üniversitesi Sosyal Bilimler Dergisi*, *12*(1), 159–183.
- Güven, İ., & Iscan, C. D. (2006). The reflections of new elementary education curriculum on media. Ankara University Journal of Faculty of Educational Sciences, 39(2), 95–123.
- Guzman, A. B. (2003). The dynamics of educational reforms in the Philippines: Basic and higher education sectors. *Asia-Pacific Education Review*, 4(1), 39–50.
- Handal, B., & Herrington, A. (2003). Mathematics teachers' beliefs and curriculum reform. *Mathematics Education Research Journal*, 15(1), 59–69.
- Haney, J. J., Czerniak, C. M., & Lumpe, A. T. (1996). Teacher beliefs and intentions regarding the implementation of science education reform strands. *Journal of Research in Science Teaching*, 33, 971–993.
- Hartly, D. (1987). The convergence of learner-centered pedagogy in primary end further end education in Scotland 1965–1985. *British Journal of Education Studies*, *XXXV*(2), 115–128.
- Heshusius, L. (1995). Listening to children: "What could we possibly have in common?" From concerns with self to participatory consciousness. *Theory into Practice*, 43(2), 117–123.
- Horasan, Y. (2012). İzmir ilinde görev yapan biyoloji öğretmenlerinin yeni biyoloji programı hakkındaki görüşlerinin değerlendirilmesi [Evaluation of the views of the biology teachers working in İzmir about the new biology program] (Master's thesis, Dokuz Eylül University, İzmir, Turkey). Retrieved from https://tez.yok.gov.tr/UlusalTezMerkezi/
- Howson, A. G., & Wilson, B. (1986). School mathematics in the 1990s. Cambridge, UK: Cambridge university press. Retrieved from http://www.cambridge.org/catalogue/catalogue. asp?isbn=9780521336147
- Kablan, Z., Topan, B., & Erkan, B. (2013). Sınıf içi öğretimde materyal kullanımının etkililik düzeyi: Bir meta-analiz çalışması [The effectiveness level of material use in classroom instruction: A meta-analysis study]. Educational Sciences: Theory & Practice, 13, 1629–1644.
- Karahan, L. (2009). Dil bilgisi öğretiminde bütün-parça ilişkisinin önemi [Turkish studies international periodical for the languages]. *Literature and History of Turkish or Turkic*, 4(8), 23–30.

- Kete, R., & Horasan, Y. (2013, May). Yeni biyoloji ders programları hakkında biyoloji öğretmenlerinin tutumları (İzmir örneği) [About the new biology curriculum, biology teachers' attitudes (Izmir sample)]. Paper presented at VI. Lisansüstü Eğitimi Sempozyumu, Sakarya, Turkey.
- Keys, P. (2003). Primary and secondary teachers shaping the science curriculum: The influence of teacher knowledge (Doctoral dissertation, Queensland University of Technology, Brisbane, Queensland).
- Kilpatrick, J. (2009). The mathematics teacher and curriculum change. PNA, 3(3), 107–121.
- Kösterioğlu, İ., & Özen, R. (2014). Sınıf öğretmenlerinin sosyal bilgiler dersi öğretim programını uygulamaya yönelik hizmet içi eğitim ihtiyaçları [Inservice training needs of classroom teachers towards the implementation of social studies curriculum]. *Abant İzzet Baysal Üniversitesi Eğitim Fakültesi Dergisi, 14*(1), 153–176.
- Krippendorff, K. (2004). Reliability in content analysis. Human Communication Research, 30(3), 411–433.
- Kurt, A., & Erdoğan, M. (2015). Program değerlendirme araştırmalarının içerik analizi ve eğilimleri; 2004–2013 yılları arası [Content analysis and trends of curriculum evaluation research: 2004-2013]. Eğitim ve Bilim, 40(178), 199–224.
- Lambdin, D., & Preston, R. (1995). Caricatures in innovation: Teacher adaptation to an investigation-oriented middle school mathematics curriculum. *Journal of Teacher Education*, 46(2), 130–140.
- Lea, S., Stehanson, D., & Tray, J. (2003). Higher education students' attitudes to student-centered learning: Beyond educational bulimia. *Studies in Higher Education*, 28(3), 321–334.
- Levin, B. (2000). Putting students at the centre in education reform. *Journal of Educational Change*, 1, 155–172.
- Lönnqvist, A., Horn, R., & Berktay, N. (2005). Introduction. In P. Sahlberg (Ed.), *Curriculum reform and implementation in the 21st century: Policies, perspective and implementation* (pp. 5–7). Istanbul, Turkey: EU/SBEP, World Bank and Education Reform Initiative.
- Mertler, C. A. (1999). Assessing student performance: A descriptive study of the classroom assessment practices of Ohio teachers. *Education*, 120(2), 285–297.
- Miles, M. B., & Huberman, A. M. (1994). *Qualitative data analysis*. Beverly Hills, CA: Sage.
- Milli Eğitim Bakanlığı. (2010). *Ortaöğretim geometri dersi 10. sınıf öğretim programı* [Secondary geometry course 10th grade curriculum]. Ankara, Turkey: Author.
- Norman, S. J. (2001). The human face of school reform. *National Forum of Educational Administration and Supervision Journal*, 21(4), Retrieved from http://www.nationalforum.com/Electronic%20Journal%20Volumes/Norman,%20Sharron%20Jenkins%20The%20Human%20 Face%20of%20School%20Reform.pdf
- Oruç, Ş., & Ulusoy, K. (2008). Sosyal bilgiler öğretimi alanında yapılan tez çalışmaları [An evaluation of the theses on social studies education in Turkey]. Selçuk Üniversitesi Ahmet Keleşoğlu Eğitim Fakültesi Dergisi, 26, 121–132.
- Ozan, C., & Köse, E. (2014). Eğitim programları ve öğretim alanındaki araştırma eğilimleri [Research trends in curriculum and instruction]. *Sakarya University Journal of Education*, 4(1), 116–136.
- Özdemir, S. (2000). *Eğitimde örgütsel yenileşme* [Organizational innovation in education] (5th ed.). Ankara, Turkey: Pegam A Yayınları.
- Özden, Y. (1999). *Eğitimde dönüşüm-eğitimde yeni değerler* [New values in education-transformation-education]. Ankara: Pegem A Yayıncılık.

- Öztürk, Y. (2013). 2009–2010 eğitim-öğretim yılında yürürlüğe giren geometri öğretim programının öğretmen görüşlerine göre değerlendirilmesi [The consideration of geometry curriculums which has come into operation in 2009-2010 education year in accordance with the teacher's view] (Master's thesis, Karadeniz Technical University, Trabzon, Turkey). Retrieved from https://tez. yok.gov.tr/UlusalTezMerkezi/
- Sahlberg, P. (2006). Education reform for raising economic competitiveness. *Journal of Educational Change*, 7(4), 259–287.
- Sandelowski, M., & Barroso, J. (2003). Toward a metasynthesis of qualitative findings on motherhood in HIV-positive women. *Research in Nursing & Health*, 26, 153–170.
- Saylan, N. (2001). Ortaöğretim öğretmenlerinin program tasarısı ile ilgili görüşleri ve tasarı süreçlerindeki davranışlarının belirlenmesi [Determination of the secondary school teachers' opinions about the currıculum designs and their behaviors of the design processes]. *Balıkesir Üniversitesi Sosyal Bilimler Dergisi*, 6(4), 1–13.
- Selçuk, Z., Palancı, M., Kandemir, M., & Dündar, H. (2014). Eğitim ve bilim dergisinde yayınlanan araştırmaların eğilimleri: İçerik analizi [Tendencies of the researches published in education and science journal: Content analysis]. *Eğitim ve Bilim*, 39(173), 430–453.
- Sozbilir, M., Kutu, H., & Yaşar, M. D. (2012). Science education research in Turkey: A content analysis of selected features of papers published. In D. Jorde & J. Dillion (Eds.), *Science education research and practice in Europe: Retrospective and prospective* (pp. 341–374). Rotterdam, Netherlands: Sense Publishers.
- T.C. Millî Eğitim Bakanlığı Talim ve Terbiye Kurulu Başkanlığı. (n.d.). *Güncellenen öğretim programları* [Updated programmes]. Retrieved September 10, 2014 from http://ttkb.meb.gov.tr/www/guncellenen-ogretim-programlari/icerik/151
- Taş, A. M. (2007, September). Öğretmen adaylarının yeni ilköğretim programına ve ilköğretim okullarında uygulanmasına ilişkin görüşleri [Teacher candidates' views on the implementation of the new primary education program and in primary schools]. Paper presented at the 16. Ulusal Eğitim Bilimleri Kongresi, Gaziosmanpaşa Üniversitesi, Tokat, Turkey.
- Ulutaş, F., & Ubuz, B. (2008). Matematik eğitiminde araştırmalar ve eğilimler: 2000 ile 2006 yılları arası [Research and trends in mathematics education: 2000 to 2006]. İlköğretim Online, 7, 614–626.
- Wedell, M. (2009). Planning for educational change: Putting people and their contexts first. London, UK: Continuum.
- Yapıcı, M., & Demirdelen, C. (2007). Teachers' views with regard to the primary 4th grade social sciences curriculum. *Elementary Education Online*, 6(2), 204–212.
- Yeşilyaprak, B. (2006). *Eğitimde rehberlik hizmetleri* [Guidance services in education] (14th ed.). Ankara, Turkey: Nobel Yayınları.
- Yıldırım, A., & Şimşek, H. (2008). Sosyal bilimlerde nitel araştırma yöntemleri [Qualitative research methods in the social sciences]. Ankara, Turkey: Seçkin Yayıncılık.
- Zhang, Z., & Burry-Stock, J. A. (2003). Classroom assessment practices and teachers' self-perceived assessment skills. *Applied Measurement in Education*, 16(4), 323–342.

Appendix 1

Year, Related Discipline, Sampling, Research Design and Data Collection Techniques
Used in the Studies

| Year | Discipline/Grades | Sample | Method | Data Collection Techniques |
|-----------------|--|-------------------|--------------|---|
| 2000 (f = 3) | General(1st-5th) | - | Qualitative | Curriculum review |
| | General(4th-8th) | - | Qualitative | Curriculum review |
| | Visual Arts(9 th -12 th) | Teacher | Mix | Questionnaire-Open ended question |
| 2001 | General (9th-12th) | Teacher | Quantitative | Questionnaire |
| f(=2) | Social Sciences(4 th -8 th) | Teacher | Quantitative | Questionnaire |
| 2002 | Life Sciences | Teacher | Quantitative | Questionnaire |
| | Science (4 th -5 th) | Teacher | Qualitative | Interview |
| 2003 | Biology(9 th -12 th) | - | Qualitative | Curriculum review |
| (f = 4) | Geography(9 th -12 th) | - | Qualitative | Curriculum review |
| | General (1st-12th) | - | Qualitative | Curriculum review |
| | Music(4th-12th) | - | Qualitative | Curriculum review |
| 2004 | Pre-School | Teacher | Mix | Questionnaire- Observation- Interviews |
| (f=4) | Science and Technology (4 th -8 th) | Teacher | Quantitative | Questionnaire |
| | Pre-School | - | Qualitative | Curriculum review |
| | General(1st-5th) | Teacher | Qualitative | Open ended question |
| | Social Sciences(4 th -5 th) | - | Qualitative | Curriculum |
| | Literature(9th-12th) | Field Specialist | Qualitative | Interviews |
| | Literature (9 th -12 th) | - | Qualitative | Curriculum review |
| 2005 | General(1st-5th) | Teacher -Student | Mix | Scale-Interviews |
| (f = 10) | Turkish(4 th -5 th) | - | Qualitative | Curriculum review |
| | General(1st-5th) | Teacher | Quantitative | Scale |
| | Turkish (4 th -5 th) | Teacher -Student | Qualitative | Interview |
| | Social Sciences(4 th -5 th) | - | Qualitative | Curriculum review |
| | Social Sciences(4 th -8 th) | - | Qualitative | Curriculum review |
| | Geography (9th-12th) | - | Qualitative | Curriculum review |
| | Biology(9 th -12 th) | - | Qualitative | Curriculum review |
| | Geography(9 th -12 th) | - | Qualitative | Curriculum review |
| | Mathematics(1st-5th) | - | Qualitative | Curriculum review |
| | General(1st-12th) | _ | Qualitative | Curriculum review |
| | Social Sciences (4 th -5 th) | _ | Qualitative | Curriculum review |
| 2006 | History(6 th -8 th) | _ | Qualitative | Curriculum review |
| (f = 14) | Social Sciences(6 th -8 th) | - | Qualitative | Curriculum review |
| | Literature(9 th -12 th) | - | Qualitative | Curriculum review |
| | Life Sciences | Teacher | Quantitative | Questionnaire |
| | General (4th-8th) | - | Qualitative | Curriculum review |
| | English (4 th -8 th) | - | Qualitative | Curriculum review |
| | English (4th-5th) | Teacher-Inspector | Quantitative | Questionnaire |
| | Physical Training(6 th -8 th) | Teacher-Student | Quantitative | Scale |

| Year | Discipline/Grades | Sample | Method | Data Collection Technique |
|-----------------|--|--------------------------------------|--------------|---|
| | Mathematics(4 th -5 th) | Teacher | Quantitative | Scale |
| | General(4th-8th) | Teacher- Inspector Leadership- | Quantitative | Scale |
| | Science and Technology (4 th -5 th) | Teacher | Quantitative | Scale |
| | Science and Technology (4 th -5 th) | Teacher | Quantitative | Questionnaire review |
| | Mathematics (4 th -5 th) | Teacher | Quantitative | Scale |
| | General(1st-5th) | Parents | Quantitative | Questionnaire |
| 2005 | Mathematics (6 th -8 th) | - | Qualitative | Curriculum review |
| 2007 (f = 14) | General (1st-5th) | Teacher-Teacher Candidate | Mix | Open ended question- Questionnaire |
| | General (4 th -8 th) | Teacher | Quantitative | Scale |
| | Geography(9th-12th) | - | Qualitative | Curriculum review |
| | Geography (9th-12th) | Teacher | Mix | Open ended question- Questionnaire |
| | Turkish(4 th -5 th) | Teacher | Quantitative | Scale |
| | Reading-Writing | Teacher | Mix | Interviews-Questionnaire |
| | Life Sciences | Teacher | Quantitative | Scale |
| | General(6 th -8 th) | Teacher | Quantitative | Questionnaire |
| | Geography (9th-12th) | Teacher | Qualitative | Open ended question |
| | Citizenship(6 th -8 th) | Teacher-Student | Quantitative | Test |
| | Music (6 th -8 th) | Teacher | Mix | Scale-observation |
| | Mathematics(6 th -8 th) | Teacher | Qualitative | Interviews |
| | Social Sciences(6 th -8 th) | - | Qualitative | Curriculum review |
| | History of Art (9 th -12 th) | - | Qualitative | Curriculum review |
| | Social Sciences(4 th -5 th) | Parents | Mix | Questionnaire-Interview |
| 2008 | Mathematics(4 th -5 th) | Teacher | Quantitative | Scale |
| f = 18 | Mathematics (6 th -8 th) | Teacher | Quantitative | Questionnaire |
| (1 10) | Mathematics (6 th -8 th) | Students | Quantitative | Test |
| | Reading-Writing | Teacher | Quantitative | Questionnaire |
| | Pre-School | Teacher | Qualitative | Observation -Interviews- Curriculum review |
| | Physical Training(6 th -8 th) | - | Qualitative | Curriculum review |
| | Science and Technology (6 th -8 th) | Teacher | Quantitative | Scale |
| | Science and Technology (4 th -5 th) | Teacher | Qualitative | Interviews |
| | Life Sciences | - | Qualitative | Curriculum review |
| | Chemistry (9 th -12 th) | Teacher | Quantitative | Questionnaire |
| 2009 (f = 8) | General(1st-5th) | Teacher Candidate | Quantitative | Scale |
| | Science and Technology (6 th -8 th) | Teacher | Quantitative | Scale |
| | Mathematics(6 th -8 th) | Teacher | Mix | Questionnaire-Interviews |
| | Turkish(6 th -8 th) | - | Qualitative | Curriculum review |
| | General(1st-5th) | Student | Quantitative | Scale |
| | General(1st-5th) | Teacher | Qualitative | Interviews |
| | General(1st-5th) | Teacher | Quantitative | Scale |
| | Science and Technology (6 th -8 th) | Teacher | Mix | Interview-Questionnaire |

| Year | Discipline/Grades | Sample | Method | Data Collection Techniques |
|------------------|--|------------------------|--------------|-----------------------------------|
| 2010 | General(4th-8th) | Teacher | Quantitative | Scale |
| | Guidance(1st-5th) | Teacher | Quantitative | Questionnaire |
| | Science and Technology (4 th -8 th) | Teacher | Quantitative | Questionnaire |
| | Turkish(6 th -8 th) | - | Qualitative | Curriculum review |
| | Music(4 th -5 th) | Teacher Candidate | Qualitative | Interviews |
| | Mathematics(4 th -5 th) | Teacher | Mix | Interviews-Scale |
| | General(1st-5th) | Teacher- Leadership | Quantitative | Questionnaire |
| (f = 16) | Mathematics(9 th -12 th) | - | Qualitative | Curriculum review |
| | General(4th-8th) | Teacher | Quantitative | Scale |
| | English(4 th -8 th) | - | Qualitative | Curriculum review |
| | Science and Technology (4 th -8 th) | - | Qualitative | Curriculum review |
| | General(1s-5th) | Parents | Quantitative | Questionnaire |
| | General(1st-12th) | - | Qualitative | Curriculum review |
| | Science and Technology (6 th -8 th) | Teacher | Quantitative | Questionnaire |
| | General(1st-5th) | Teacher | Qualitative | Interviews |
| | General(1st-5th) | Teacher | Qualitative | Open ended question |
| | Literature (9th-12th) | Teacher | Quantitative | Questionnaire |
| | Social Sciences(6 th -8 th) | - | Qualitative | Curriculum review |
| | Science (6 th -8 th) | - | Qualitative | Curriculum review |
| | Science and Technology (4 th -5 th) | - | Qualitative | Curriculum review |
| | Science and Technology (6 th -8 th) | Teacher Candidate | Qualitative | Interviews |
| 2011 | Turkish(6 th -8 th) | - | Qualitative | Curriculum review |
| (f = 12) | Social Sciences(4 th -8 th) | Teacher | Quantitative | Questionnaire |
| | General(1st-5th) | - | Qualitative | Curriculum review |
| | Mathematics(4 th -5 th) | - | Qualitative | Curriculum review |
| | Science and Technology (6 th -8 th) | Teacher-Student | Qualitative | Interviews |
| | Turkish(4 th -5 th) | - | Qualitative | Curriculum review |
| | Turkish (6 th -8 th) | Teacher | Qualitative | Interviews |
| 2012 (f = 13) | Social Sciences(4th-8th) | - | Qualitative | Curriculum review |
| | Mathematics(9 th -12 th) | Teacher | Quantitative | Scale |
| | Social Sciences(6 th -8 th) | Teacher | Quantitative | Questionnaire |
| | Chemistry(9 th -12 th) | Teacher | Qualitative | Interview |
| | Sociology (9th-12th) | - | Qualitative | Curriculum review |
| | Science and Technology (4 th -5 th) | - | Qualitative | Curriculum review |
| | Science and Technology (6 th -8 th) | - | Qualitative | Curriculum review |
| | Mathematics(6 th -8 th) | Teacher-Student | Mix | Interviews-Test |
| | English(9th-12th) | Teacher | Quantitative | Questionnaire |
| | Social Sciences(4th-8th) | - | Qualitative | Curriculum review |
| | Life Sciences | Teacher | Quantitative | Questionnaire |
| | Pre-School | - | Qualitative | Curriculum review |
| | Music(6 th -8 th) | Teacher | Qualitative | Interview |

| Year | Discipline/Grades | Sample | Method | Data Collection Techniques |
|----------|--|-----------------------------|--------------|-----------------------------------|
| | Biology(9th-12th) | Teacher | Qualitative | Interviews |
| | Mathematics(6 th -8 th) | - | Qualitative | Curriculum review |
| | Turkish(6 th -8 th) | - | Qualitative | Curriculum review |
| | Citizenship(9th-12th) | - | Qualitative | Curriculum review |
| | Physical Training(9 th -12 th) | Teacher | Qualitative | Interviews |
| | Social Sciences(4 th -5 th) | Student | Quantitative | Test |
| | Ottoman Turkish (9th-12th) | Student | Qualitative | Interviews |
| | History(9 th -12 th) | Teacher | Qualitative | Interviews |
| | Pre-School | Teacher | Qualitative | Interviews |
| | Science and Technology (4 th -5 th) | Teacher | Qualitative | Interviews |
| | General(4th-8th) | Inspector | Quantitative | Scale |
| 2013 | Geometry(9 th -12 th) | Teacher | Qualitative | Interview |
| (f = 24) | General(4th-8th) | - | Qualitative | Curriculum review |
| | General(9th-12th) | Teacher | Quantitative | Questionnaire |
| | Turkish (6 th -8 th) | - | Qualitative | Curriculum review |
| | Mathematics(6 th -8 th) | - | Qualitative | Curriculum review |
| | Social Sciences(4 th -8 th) | - | Qualitative | Curriculum review |
| | Science and Technology (6 th -8 th) | - | Qualitative | Curriculum review |
| | Religion Culture(9 th -12 th) | - | Qualitative | Curriculum review |
| | Social Sciences(6 th -8 th) | Student | Quantitative | Scale |
| | Life Sciences | Teacher | Quantitative | Questionnaire |
| | General(1st-5th) | Inspector | Qualitative | Interviews |
| | Science and Technology (4 th -8 th) | - | Qualitative | Curriculum review |
| | Social Sciences(6 th -8 th) | Teacher | Quantitative | Questionnaire |
| | Social Sciences(4 th -5 th) | Teacher | Quantitative | Questionnaire |
| | Visual Arts(4 th -5 th) | Teacher | Qualitative | Interviews |
| | English(6 th -8 th) | Student | Mix | Observation-Test |
| 2014 | Pre-School | Teacher | Mix | Questionnaire-Interviews |
| (f = 11) | Physical Training (4 th -8 th) | Student-Teacher- Parents | Qualitative | Interviews |
| | Revolution History (9 th -12 th) | - | Qualitative | Curriculum review |
| | Social Sciences(4 th -8 th) | Teacher | Quantitative | Scale |
| | Reading-Writing | - | Qualitative | Curriculum review |
| | Chemistry(9 th -12 th) | Teacher | Qualitative | Interviews |
| | Chemistry(9 th -12 th) | Teacher | Mix | Interviews-Questionnaire |
| | General(9th-12th) | - | Qualitative | Curriculum review |
| | | | | |